

INVESTOR DAY 2015

LONDON, 23-24 SEPTEMBER

Jose García Cantera

Group Chief Financial Officer

Banco Santander, S.A. ("Santander") cautions that this presentation contains forward-looking statements. These forward-looking statements are found in various places throughout this presentation and include, without limitation, statements concerning our future business development and economic performance. While these forward-looking statements represent our judgment and future expectations concerning the development of our business, a number of risks, uncertainties and other important factors could cause actual developments and results to differ materially from our expectations. These factors include, but are not limited to: (1) general market, macro-economic, governmental and regulatory trends; (2) movements in local and international securities markets, currency exchange rates and interest rates; (3) competitive pressures; (4) technological developments; and (5) changes in the financial position or credit worthiness of our customers, obligors and counterparties. The risk factors that we have indicated in our past and future filings and reports, including those with the Securities and Exchange Commission of the United States of America (the "SEC") could adversely affect our business and financial performance. Other unknown or unpredictable factors could cause actual results to differ materially from those in the forward-looking statements.

Forward-looking statements speak only as of the date on which they are made and are based on the knowledge, information available and views taken on the date on which they are made; such knowledge, information and views may change at any time. Santander does not undertake any obligation to update or revise any forward-looking statement, whether as a result of new information, future events or otherwise.

The information contained in this presentation is subject to, and must be read in conjunction with, all other publicly available information, including, where relevant any fuller disclosure document published by Santander. Any person at any time acquiring securities must do so only on the basis of such person's own judgment as to the merits or the suitability of the securities for its purpose and only on such information as is contained in such public information having taken all such professional or other advice as it considers necessary or appropriate in the circumstances and not in reliance on the information contained in the presentation. In making this presentation available, Santander gives no advice and makes no recommendation to buy, sell or otherwise deal in shares in Santander or in any other securities or investments whatsoever.

Neither this presentation nor any of the information contained therein constitutes an offer to sell or the solicitation of an offer to buy any securities. No offering of securities shall be made in the United States except pursuant to registration under the U.S. Securities Act of 1933, as amended, or an exemption therefrom. Nothing contained in this presentation is intended to constitute an invitation or inducement to engage in investment activity for the purposes of the prohibition on financial promotion in the U.K. Financial Services and Markets Act 2000.

Note: Statements as to historical performance, share price or financial accretion are not intended to mean that future performance, share price or future earnings (including earnings per share) for any period will necessarily match or exceed those of any prior year. Nothing in this presentation should be construed as a profit forecast.

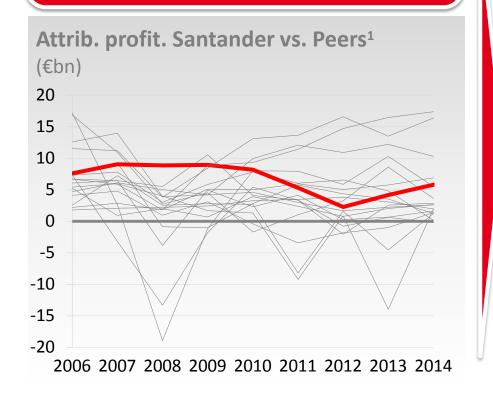
Note: The businesses included in each of our geographical segments and the accounting principles under which their results are presented here may differ from the businesses included in our public subsidiaries in such geographies and the accounting principles applied locally. Accordingly, the results of operations and trends shown for our geographical segments may differ materially from those disclosed locally by such subsidiaries.

- Entering a new macroeconomic cycle with tougher regulation
- Committed to P&L execution discipline and efficient capital allocation
- Financial management in line with a prudent banking model
- Group and country financial guidance

Entering a new macroeconomic cycle with tougher regulation

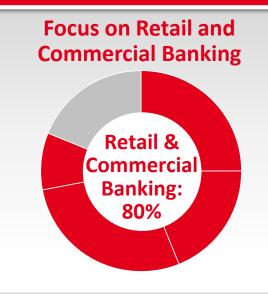
Santander has proven its resilience throughout the crisis

Santander profit has been more stable than that of its peers, without a single quarter of negative P&L

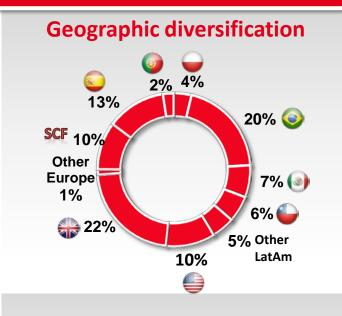


(1) "Peer Group": BBVA, BNP Paribas, Citigroup, Deutsche, HSBC, Intesa Sanpaolo, Itaú, JPMorgan Chase, Lloyds, Société Générale, UBS, UniCredit, Bank of America, Wells Fargo, Barclays, Standard Chartered and ING Group









Subsidiaries model Strong balance-sheet Prudent risk culture

An uncertain environment with a dual macroeconomic and banking sector scenario

Macroeconomic

- Growth is back but below pre-crisis level
- High global debt levels
- Weak demographics
- Low inflation
- Excess supply and weak demand
- Digitalisation is deflationary factor
- Low and flat yield curves

Lower but stable growth with low rates

Banking sector

- Low interest rates = Lower margin
- Low asset growth
- Regulation affecting revenues and increasing costs
- Increasing competition / shadow banking
- Higher capital requirements
- Structural pressure on banking profitability

Revenue pressures push banks to: re-engineer business models

- L-T growth potential, currently under cyclical adjustments
- Commodities, US rates and US\$ put temporary pressure
- Devaluation generates inflation and pushes rates higher
- Stronger demographics
- Traditional slope of yield curves

Solid growth to resume after cyclical adjustments

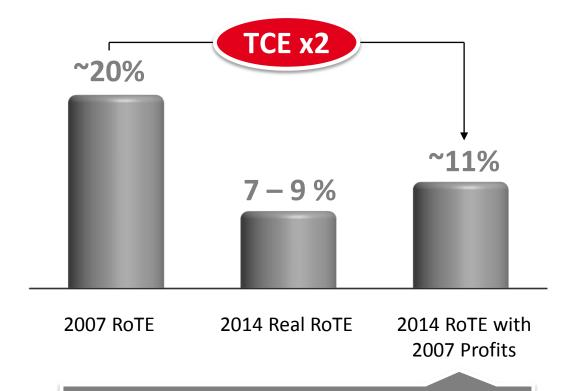
- Low penetration: L-T opportunity
- Middle classes are being bancarised
- Low leverage levels
- Sustainable credit demand in the L-T
- Banking model RoTE sustainable. Some excesses are absorbed in the S-T with provisions temporarily rising

Sustainable models do not require fixing: focus on growth



The economics of the sector have changed: RoTE will be structurally lower

European Banks RoTE well below pre-crisis

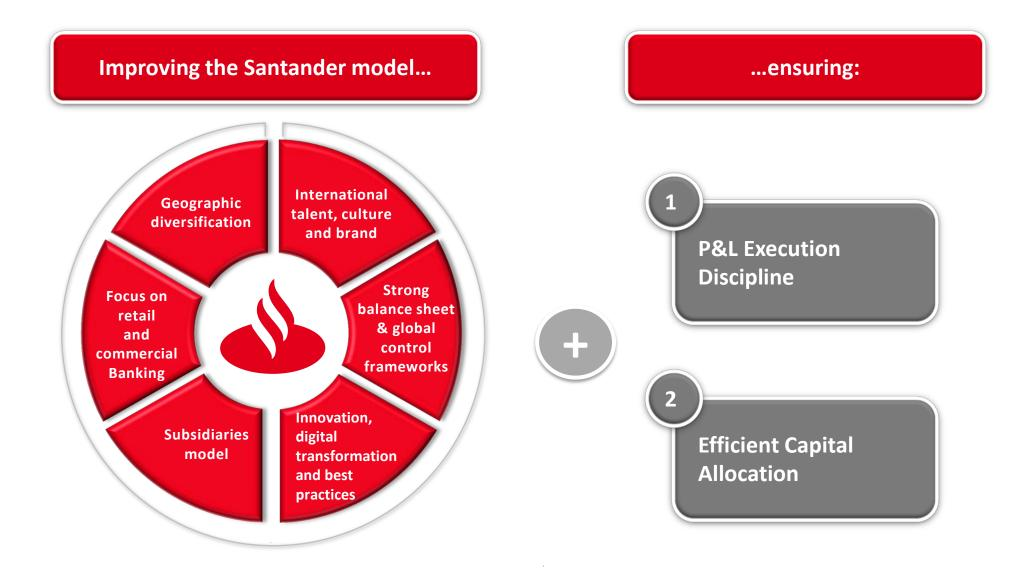


Even assuming profits of 2007, RoTE would have halved as a result of regulatory pressure

- Net profit has halved
- RWAs are about stable
- TCE has doubled
- FL CET1 are now higher
- All of the above leading to **RoTE** below half of those pre-crisis

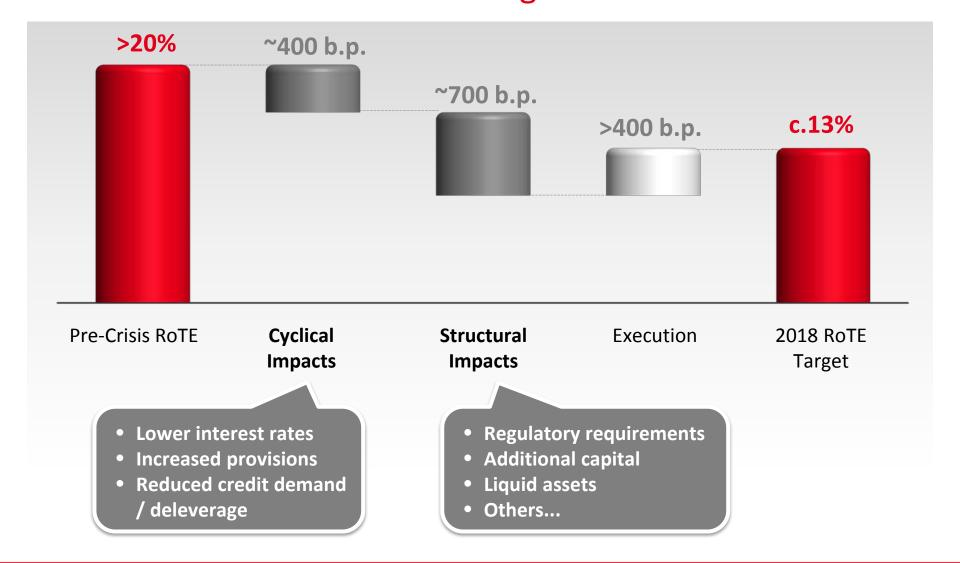
TCE: Tangible Common Equity

In this challenging environment being a leader demands:



Committed to P&L execution discipline and efficient capital allocation

In this new environment, we have defined a new business/commercial model and will use two levers to achieve our targets



Our commitments within each group of tools

P&L execution discipline

- Corporate Centre: Cost efficient, value adding, transparent and favouring accountability
- Increasing revenues to drive profitable growth
- Maintaining operational excellence as part of our DNA
- Ensuring cost of credit normalization

Efficient capital allocation

- Quarterly organic capital generation after 30%-40% cash pay-out
- Strict M&A criteria
 - Accretive EPS at least in year 3
 - ROI > CoE at least in year 3
- Group-wide risk management
- Good starting point: c. 10% FL CET1 Ratio

Increasing subsidiaries management responsibility for execution



Corporate Centre

- **Funding Group investments**
- FX Hedging
- Liability management

Subsidiaries

Spain:

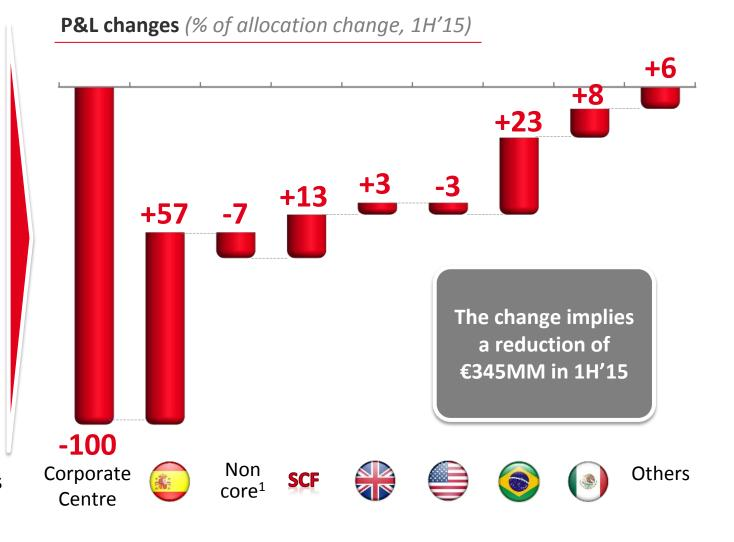
- Accounting for its funding costs
- Gains/Losses for its liquidity gap
- Benefitting from ALCO portfolio

Brazil and Mexico:

Full cost of their issued hybrids

All subsidiaries:

Refinement of the scope of costs allocated to units

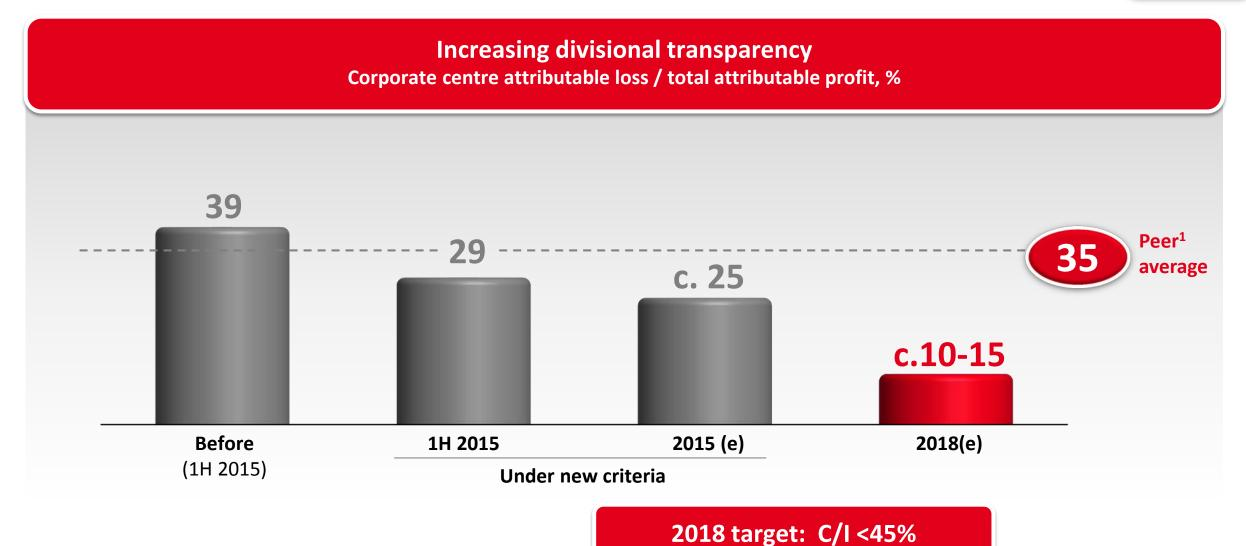


(1) Spain Real Estate



Our corporate centre will account for a declining share of our profit





(1) Societe Generale, BBVA, BNP, Intesa, Unicredit, Credit Agricole

Santander Helping people and businesses prosper

Top P&L levers to drive profitable EPS growth



Revenue growth

- Increasing customer loyalty and gaining market share
- Country commercial strategies
- Group support to promote and share best practices

2018 Target

+€3bn loyalty

Cost control

- Cost savings plan increased to €3bn from €2bn
- Positive jaws after investments in digital and new regulation

2018 Target

<45% C/I

Cost of credit normalisation

- Risk appetite: medium-low profile
- **Group-Wide Risk** Management in an **Autonomous** Subsidiary model
- Advanced Risk Management Program

2018 Target

2015-2018 average cost of risk 1.2%

2018

Target









Our commitment: improve the efficiency of our capital allocation



Group capital management levers and directives

- **Keeping RWA growth** below profit growth, ensuring coordination with all units
- **Developing and executing plans to optimise capital** at Group, country and business level
- Anticipating and adapting to prospective regulations
- Defined capital structure, capital plans and living wills
- Enforcement of **capital discipline** across the Group and disciplined M&A
- 6 Listing of subsidiaries no longer a priority




We have a simple, low risk and highly diversified model that requires less economic capital

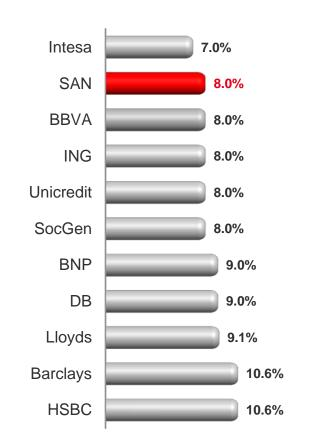




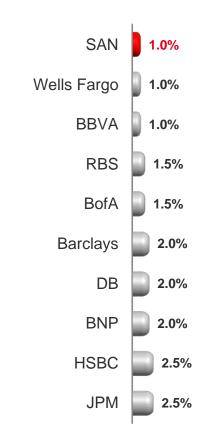
SAN: lowest adjustment among competitors



Lower minimum capital ratio requirement...

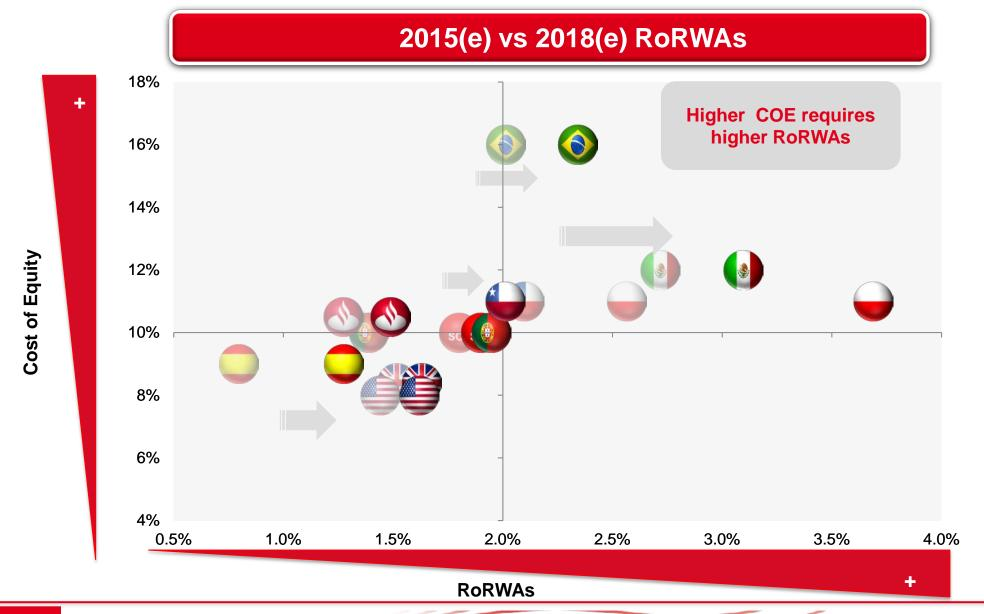


...and lower G-SIBs surcharge than competitors



Our countries are focused on improving RoRWAs





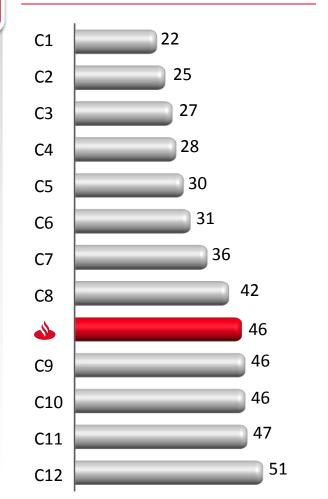
With room to manage RWAs due to our low risk and high diversification



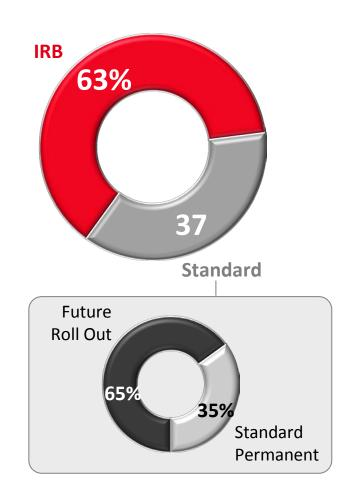
Taking advantage of organic growth opportunities

- We will not 'sell' profits to reduce **RWAs**
- We are committed to grow our business organically
- **Optimisation:** We have plans to reduce RWA by ~4% or ~€30bn, equivalent to capital generation of c.€3bn
- More efficient use of capital: We will maintain overall RWA growth below profit growth and below loan growth

RWA / Total assets¹ %; 1H'15

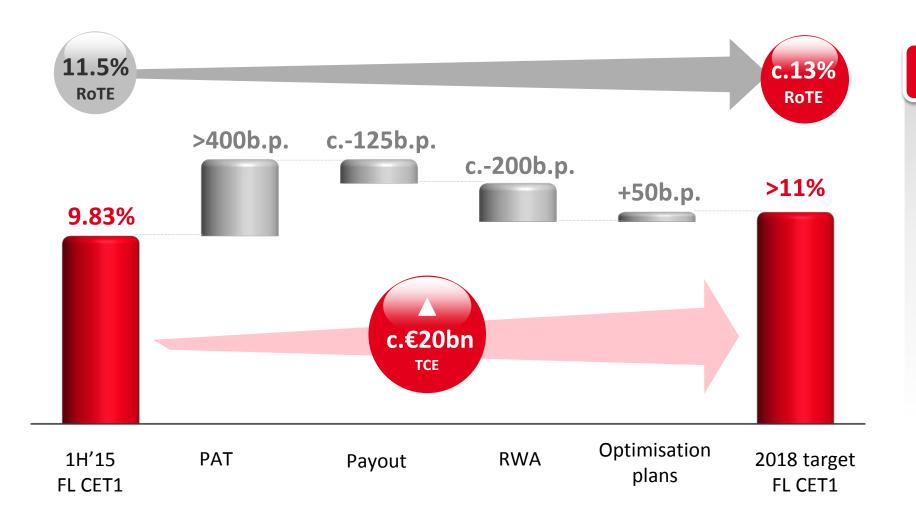


% Exposure at default (EAD)



(1) Main European banks

Our commitments: a growth model, with growing: RWA, TBV and overall with increased profitability

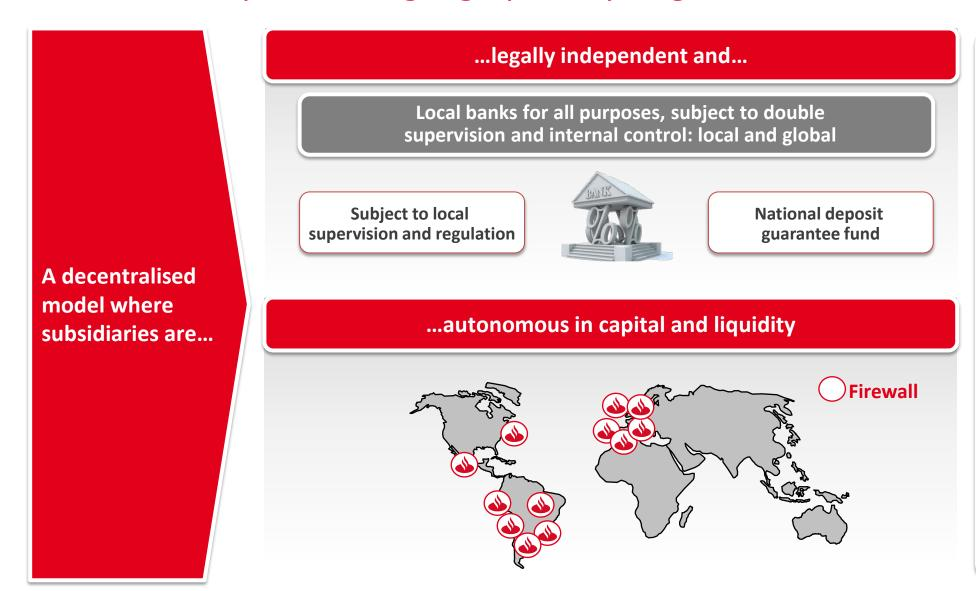


Generating Capital

- >100b.p. increase in our FLB3 CET1
- Generation of Tangible Common Equity (TCE) c.€20bn
- Improving RoTE (c.150b.p.)
- RoRWA c.+20b.p.

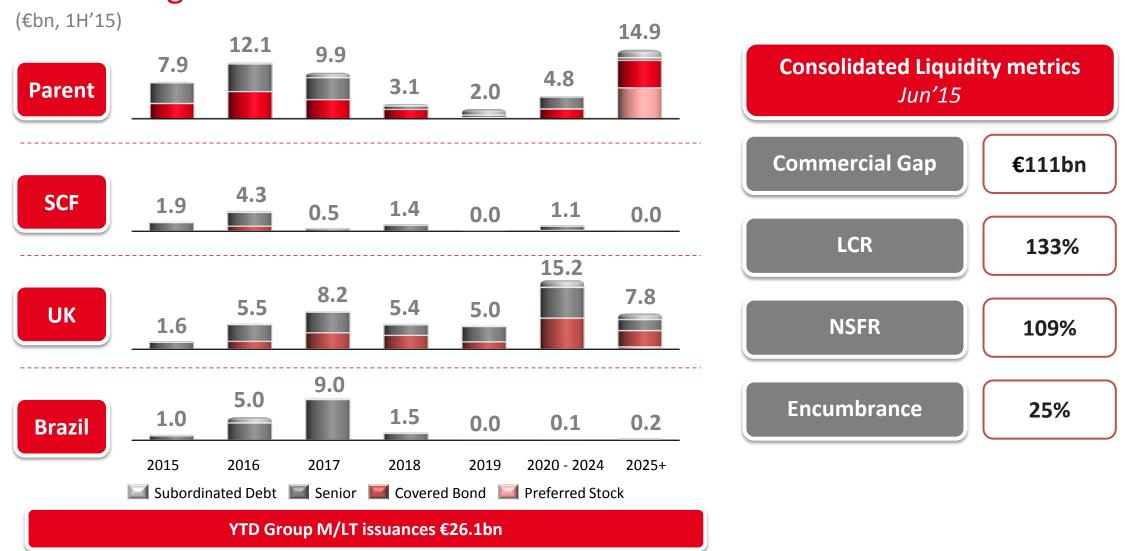
Financial management in line with a prudent banking model

Our subsidiary model is geographically ring-fenced, which reduces systemic risk



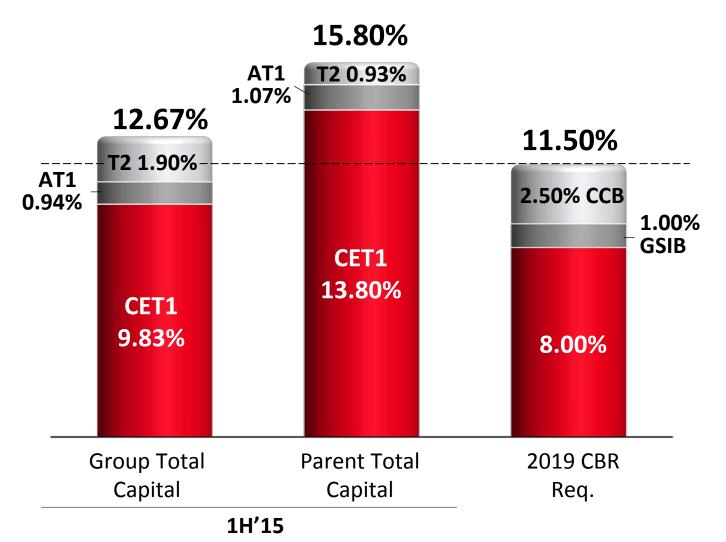
This model is a strong incentive for local managers and enables local resolvability

Funding maturities are well diversified by issuers and products, hence our refinancing risk is limited



Maturities in Brazil include Letras Financeiras

Already above total capital requirements including Combined Buffers



We are already 117 b.p. above CBR*, before AT1 and T2 buckets

2018 targets

- **AT1:** ~€5bn; 1.5% of RWA
- **T2:** ~€7bn; 2% of RWA

Current CET1 + Targeted AT1 and T2 will be more than 150b.p. above total **CBR**

Group T2: includes all complying instruments as of 14/09/15 **CBR:** Combined Buffer Requirement

TLAC-MREL: comfortable position

	MREL ¹	TLAC ²				
Covered entities	All EU credit institutions	International GSIFIs				
Santander	Santander, Portugal, Poland, UK, Germany and Group/European Group	Each resolution entity				
Focus	Pillar II	Pillar I + Pillar II				
Eligible liabilities	Wider definition	Limits to 2.5% <i>pari passu</i> instruments to excluded liabilities				
Denominator	Total balance sheet	RWAs / Leverage ratio				
Minimum ratio	8%	16% initially + Capital Buffers 6% Leverage ratio				
Date	Jan'16; 4 years phase-in	Jan'19				

All European subsidiaries and Group already met MREL requirements

(1) MREL: Minimum requirement for own funds and elegible liablities (2) TLAC: Total Loss Absorbing Capacity



And ready to comply with expected TLAC requirements¹

TLAC requirements¹

- Santander has a resolution strategy approach of multiple point of entry (MPE)
- Parent Bank current stock of senior debt would be sufficient to meet the TLAC requirement Group-wide risk management
- Most of our subsidiaries are already TLAC compliant or have very low deficit

The MPE model

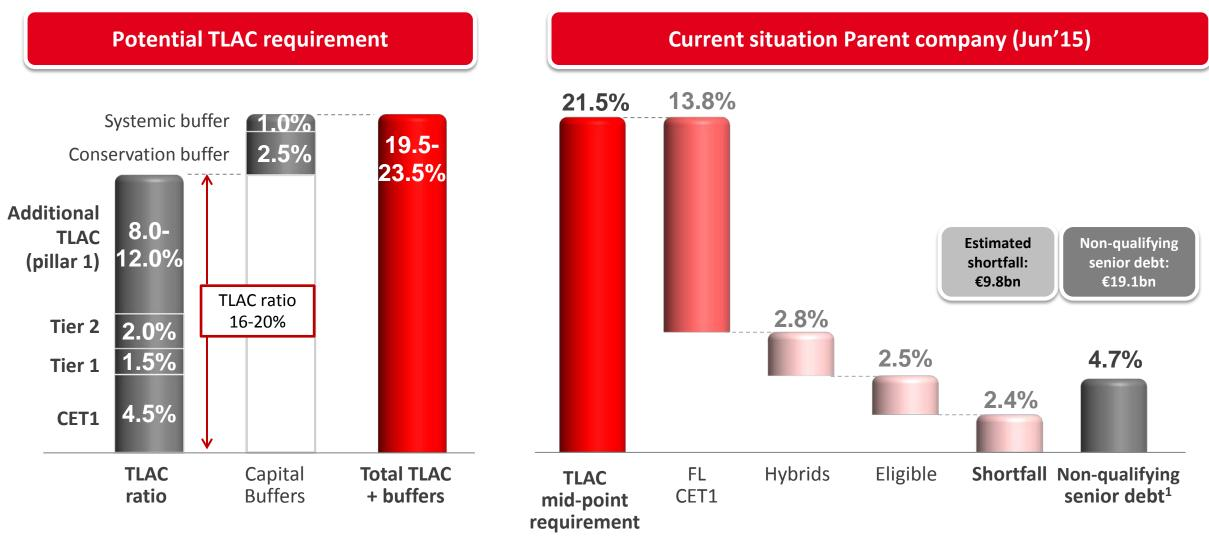
- The absence of significant financial linkages in MPE groups is a natural firewall to reduce contagion
- Each Subsidiary Bank should have sufficient individual Loss Absorbing Capacity (TLAC)
- The excess TLAC at subsidiaries can be used at the Parent

(1) The introduction of TLAC by the FSB is still a proposal. Final position of the FSB expected by the end of 2015, for expected implementation not before 1st January 2019. TLAC estimates are based on our interpretation on the FSB's November 2014 consultation document on the "Adequacy of loss-absorbing capacity of global systemically important banks in resolution"





Parent bank is already in a good situation to comply with TLAC...



(1) Eligible senior debt under the FSB term sheet but don't qualify as they rank pari-passu with excluded liabilities



...at the sub-consolidated level in our main units

€bn	Shortfall	Non-qualifying Senior debt ¹	Annual issuance volumes ²
	9.8	19.2	[10-12]
	3.3	19.5	[10-15]
	0	25.8	[5-8]
	6.3	0	[2-3]
Other units	8.2	8.4	[10-15]
TOTAL	27.6	72.9	[37-53]

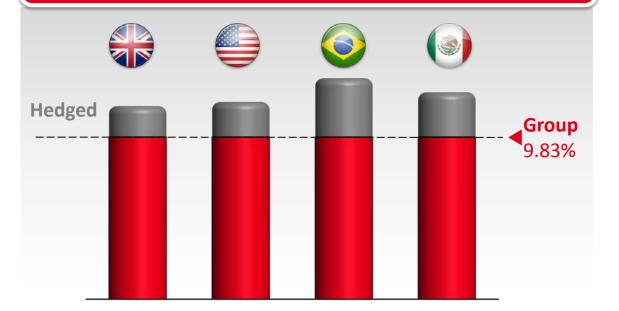
Total shortfalls including all subsidiaries amount to <€28bn, a quite manageable level for Santander

⁽¹⁾ Eligible senior debt under the FSB term sheet but don't qualify as they rank pari-passu with excluded liabilities

⁽²⁾ Normal issuance volumes for managing the structural balance sheet activity

We have an active FX hedging policy for our capital and P&L

FX risk on capital: 100% excess capital hedged



FX risk on P&L hedging our budgeted P&L

- Dynamic hedging on non euro budgets
- Hedging the budget on a yearly basis
- Reduces the impact of FX volatility

- To neutralize FX volatility in our Fully Loaded B III ratio
- Based on Group regulatory capital and RWA figures

Corporate Centre assumes the cost of carry and the outcome of the strategies

Interest rate risk hedging to protect core deposits profitability

Interest rates sensitivity as of Jun'15

(+100b.p. parallel shift, €MM)



EUR





GBP





USD





PLN





BRL

-219



CLP

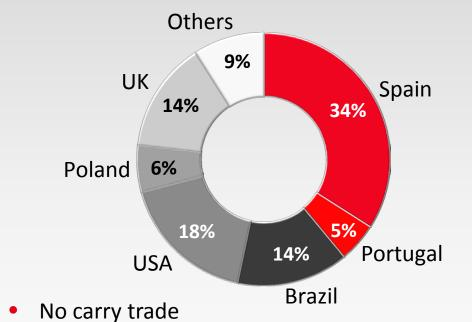




MXP



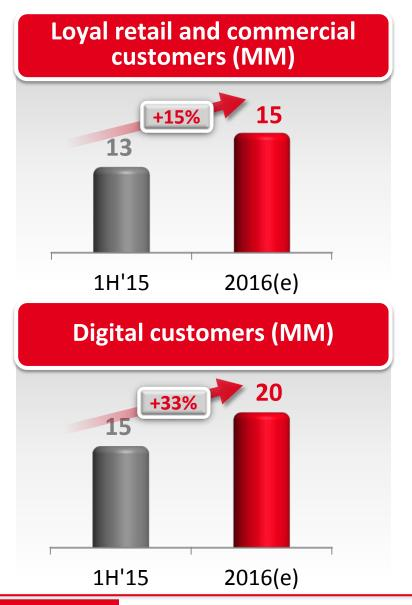
AFS portfolio to hedge interest rate risk (€87bn in total, Jun'15)

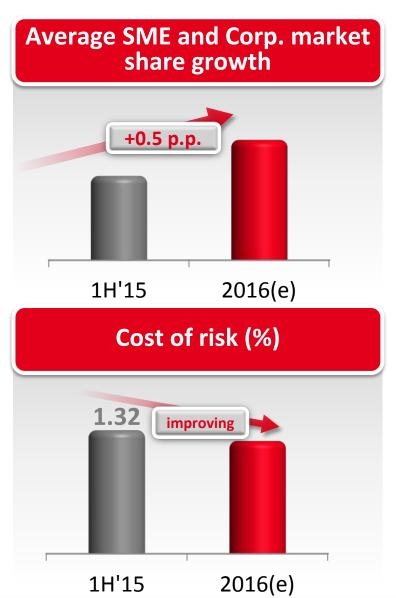


- Average duration: ~3 years
- Marked to Market (AFS)
- Hedged locally

Group and Country financial guidance

Transparent performance Group metrics in 2016





2016 vs. 2015:

- **Accelerating fee** income growth
- Stable C/I
- **Growth in dividend** and EPS

2018 financial targets

A dual macroeconomic- financial environment

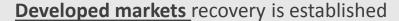
DMs











- Europe periphery recovers fast
- Cost of risk coming down across the board

Emerging markets are facing some cyclical adjustment

- Though keeping structural L-T growth
- Currencies are a source of P&L volatility

Global macro







EMs



Global growth continues to be below pre crisis level (and below potential?)

...and as a result interest rates might stay lower for longer

In summary, short-term market uncertainty with long-term potential

• C/I Ratio)	47%	< 45%			
• Cost of r	isk	1.3%	1.2%(1)			
• RoTE		11.5%	c. 13%			
• FL CET1		9.8%	>11%			
Cash DivPayout	idend	30%	30%-40%			
Increasir	ole digit growth					

1H'15

2018 Target

(1) Average for 2015 - 2018

by 2018

Country targets aligned with the Group

2018 targets

		Group				SCF						
Growth CAGR 2015-2018	Loans	Above peers	SD	SD	SD	SD	SD	DD	SD	DD	DD	SD
Operating excellence	C/I ratio	<45%	<50%	37%	c.50%	c.42%	c.37%	<37%	<42%	50%	<40%	<45%
Risk management	NPL ratio	c.4%	<1.5%	~peers	<4.5%	c.4%	2.5%	<3.5%	<5.5%	<1.7%	c.5%	<8%
Profitability	RoTE	c.13%	12-14%	c.17%	c.14%	14-15%	>11%	>16%	16-17%	c.30%	>17%	>14%

SD: Single Digit DD: Double Digit

Key takeaways



Santander has an unique model to cope with the current new macroeconomic and tougher regulatory environment, in which P&L execution discipline and efficient capital allocation are key



Our commitment: to improve RoTE to generate organic capital accumulation after growing dividends and business growth



Our financial management corresponds to a prudent banking model



As a result of our transformation program (customer loyalty, digital innovation and operational excellence) reaching double digit EPS growth by 2018

Simple | Personal | Fair