Banco Popular acquisition

Creating shareholder value through in-market consolidation



Disclaimer

This presentation (the "Presentation") has been prepared by Banco Santander, S.A. ("Santander or "the Company"). For the purposes hereof, the Presentation shall mean and include the slides that follow, any prospective oral presentations of such slides by the Company, as well as any question-and-answer session that may follow that oral presentation and any document or informative materials distributed at, or in connection with, any of the above.

All the information regarding Banco Popular, S.A. ("Banco Popular") included in this Presentation has been derived from publicly available information prepared by Banco Popular and has not been independently verified by Santander

No representation or warranty, express or implied, is made by Santander or any of its affiliates (Santander Group), nor by their directors, officers, employees, representatives or agents as to, and no reliance should be placed on, the fairness, accuracy, completeness or correctness of the information or opinions expressed herein. None of Santander nor any of its affiliates, nor their respective directors, officers, employees, representatives or agents shall have any liability whatsoever (in negligence or otherwise) for any direct or consequential loss, damages, costs or prejudices whatsoever arising from the use of the Presentation or its contents or otherwise arising in connection with the Presentation, save with respect to any liability for fraud, and expressly disclaim any and all liability whether direct or indirect, express or implied, contractual, tortious, statutory or otherwise, in connection with the accuracy or completeness of the information or for any of the opinions contained herein or for any errors, omissions or misstatements contained in the Presentation.

Santander cautions that this Presentation may contain forward looking statements and estimates with respect to the business, financial condition, results of operations, strategy, plans and objectives of the Santander Group. These forward-looking statements are found in various places throughout the Presentation and include, without limitation, statements concerning our future business development and economic performance, including the anticipated benefits of our acquisition of Banco Popular and the improvements we expect to be able to achieve in the acquired business. While these forward looking statements and estimates represent Santander Group current judgment on future expectations concerning the development of its business, a certain number of risks, uncertainties and other important factors could cause actual results to differ materially from Santander Group expectations. These factors include, but are not limited to, (1) market situation, macroeconomic factors, governmental, political and regulatory trends; (2) movements in local and international securities markets, currency exchange rate and interest rates; (3) competitive pressures; (4) technical developments; (5) changes in the financial position or credit worthiness of Santander Group customers, obligors and counterparts and (6) and asset quality or other contingencies at Banco Popular are unknown to us at this time. These and other risk factors published in Santander Group past and future reports and documents, including those filed with the Spanish Securities and Exchange Commission ("CNMV") and with the U.S. Securities Exchange Commission (the "SEC") and available to the public on Santander 's website (www.sec.gov.), as well as other risk factors currently unknown or not foreseeable, which may be beyond Santander 's control, could adversely affect our business and financial performance and cause actual results to differ materially from those implied in the forward-looking statements and estimates.

The information contained in the Presentation, including but not limited to forward-looking statements and estimates, is provided as of the date hereof and is not intended to give any assurances as to future results. No person is under any obligation to update, complete, revise or keep current the information contained in the Presentation, whether as a result of new information, future events or results or otherwise. The information contained in the Presentation may be subject to change without notice and must not be relied upon for any purpose.

This Presentation contains information in connection with the acquisition of Banco Popular (the "Transaction") including in relation to the estimated impact of such transaction on the business of the Santander Group. The information in connection with the Transaction has been prepared by Santander internally. Such information has not been audited by Santander's auditors. The information regarding the Transaction has been prepared by Santander, on the basis of the criteria and assumptions the Company has deemed convenient, deemed references to which are included throughout the Presentation, when applicable. The aforementioned criteria and assumptions do not follow any particular regulation and could include estimates and subjective valuations which could represent substantial differences in the information presented, should a different methodology be applied.

Market and competitive position data in the Presentation have generally been obtained from industry publications and surveys or studies conducted by third-party sources. Peer firm information presented herein has been taken from peer firm public reports. There are limitations with respect to the availability, accuracy, completeness and comparability of such data. Santander has not independently verified such data and can provide no assurance of its accuracy or completeness. Certain statements in the Presentation regarding the market and competitive position data of Santander are based on the internal analyses of Santander, which involve certain assumptions and estimates. These internal analyses have not been verified by any independent source and there can be no assurance that the assumptions or estimates are accurate. Accordingly, undue reliance should not be placed on any of the industry, market or Santander's competitive position data contained in the Presentation.

The distribution of this Presentation in certain jurisdictions may be restricted by law. Recipients of this Presentation should inform themselves about and observe such restrictions. Santander disclaims any liability for the distribution of this Presentation by any of its recipients.

Santander is not nor can it be held responsible for the use, valuations, opinions, expectations or decisions which might be adopted by third parties following the publication of this Presentation.

No one should acquire or subscribe for any securities in the Company on the basis of this Presentation. This Presentation does not constitute or form part of, and should not be construed as, (i) an offer, solicitation or invitation to subscribe for, acquire, sell, issue, underwrite or otherwise acquire any securities, nor shall it, or the fact of its communication, form the basis of, or be relied upon in connection with, or act as any inducement to enter into any contract or commitment whatsoever with respect to any securities; or (ii) any form of financial opinion, recommendation or investment or financial advice with respect to any securities.

This presentation is not a prospectus but an advertisement and investors should not subscribe for any new shares of Santander or purchase any pre-emptive subscription rights for new shares of the Santander referred to in this announcement except on the basis of the information contained in the prospectus of the rights issue to be registered by Santander with the CNMV. Once registered with the CNMV, the prospectus shall be publicly available at Santander's registered address and, in electronic format, in the web pages of Santander (www.santander.com) and the CNMV (www.cnmv.es). The Company expects to request the CNMV to passport the prospectus of the rights issue, once approved and registered, for the purposes of it being effective in the United Kingdom, Italy, Portugal and Poland.

This Presentation does not constitute an offer to sell, or a solicitation of an offer to subscribe for, the pre-emptive subscription rights or the new shares being issued in connection with the share capital increase, in any jurisdiction in which such offer or solicitation is unlawful or, as the case may be, until the applicable requirements for those purposes have been met. The distribution of this Presentation and/or the prospectus and/or the transfer of pre-emptive subscription rights and/or new shares into jurisdictions other than Spain, the United Kingdom, Italy, Portugal and Poland may be restricted by law. Persons into whose possession this Presentation comes should inform themselves about and observe any such restrictions. Any failure to comply with these restrictions may constitute a violation of the securities laws of any such jurisdiction.

The securities referred to herein may not be and will not be offered or sold in the United States unless in a transaction registered under the U.S. Securities Act of 1933 (the "Securities Act") or in a transaction exempt from, or not subject to, the registration requirements of the Securities Act. If any public offering of securities is made in the United States it will be made by means of a prospectus that may at the time of any such offering be obtained from Santander and that will contain or incorporate by reference detailed information about Santander and its management, as well as financial statements.

By receiving or accessing to this Presentation you accept and agree to be bound by the foregoing terms, conditions and restrictions.



Banco Popular acquisition

Creating shareholder value through in-market consolidation

Overview strategic and financial rationale

Popular acquisition: in-depth review

3 Pig

Rights offering

4

Concluding remarks

Strong strategic rationale

Creating the leading retail and commercial bank in Spain and Portugal

Add-on acquisition in Iberia...

Spain

c.6-7% market share

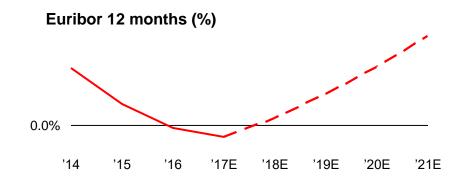
- 1.644¹ branches
- c.4.1m total customers
- Cust. Loans²: 89Bn€
- Cust. Funds: 89Bn€

Portugal

c.2% market share

- 118 branches
- c.320k total customers
- Cust. Loans2: 6.4Bn€
- Cust. Funds: 5.7Bn€

... at the right point of the cycle



Leading bank in Spain

c.20% loans market share



Leading bank in Portugal

c.17% loans market share

Total Sector Loan Growth (%)



'10 '11 '12 '13 '14 '15 '16 '17E '18E '19E '20E '21E

Source: Bank of Spain and Economist Intelligence Unit

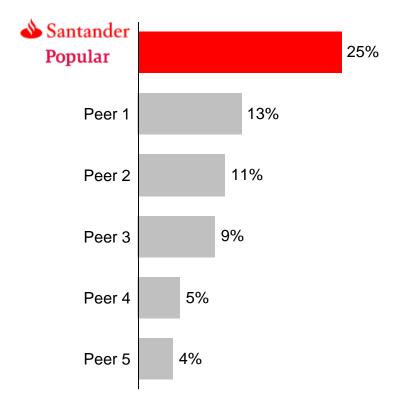


Strong strategic rationale

Complementary franchises

Leading SME franchise

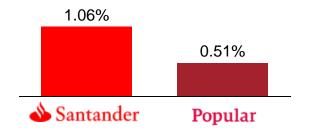
SME Market share in Spain (%)



Potential to improve acquired business...

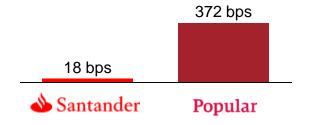
... deepening customer relationships

Fees / Loans (%, 2016)



... through wholesale funding synergies

3-year Senior debt (m/s + spread)1



¹ Trading level as of May, 2017 Source: Bloomberg

In-market consolidation

Leveraging economies of scale with manageable execution risks

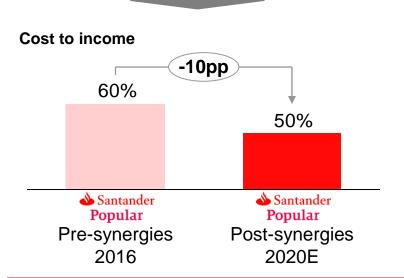
Synergies for best-in-class efficiency

Focus on preserving franchise value

Expected annual cost savings in 2020 pre tax:

EUR c.500m

(c.10% of 2017 combined cost base)





Proven integration track record limiting potential revenue attrition



Sharing of Best Practices and Know-How



Focus on preserving Popular core strengths in retail and SMEs banking

Real estate

Additional provisioning to execute a quick unwind

RE well provisioned after adjustments

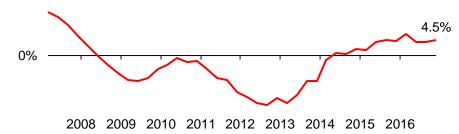
 €7.2Bn additional provisions for Real Estate exposure, achieving coverage well over peers average

EUR Bn	Addit. provision	Final net value	% coverage	Peers avg.
Total RE	4.7	6.2	65%	52%
- o/w land	2.7	1.2	85%	63%
RE NPLs	2.5	3.0	76%	51%
RE assets + RE NPLs	7.2	9.2	69%	52%

Roadmap for a quick RE unwind

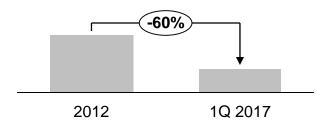
 Plan in place to reduce Banco Popular RE Assets and RE NPLs to non-material levels in 3 years

House price change (%)



SAN's strong track record in NPA management

Santander "Real Estate activity in Spain"1

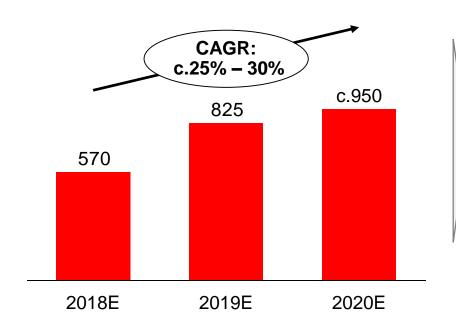


Creating shareholder value

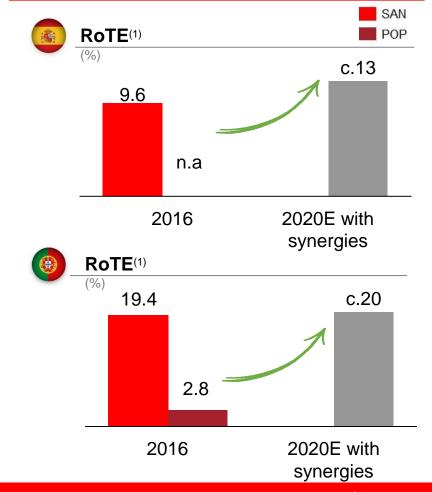
Improving profitability of Spain and Portugal franchise

Enhanced earnings growth profile

Banco Popular Net income targets w/ synergies (m€)



Improving franchises target profitability



Creating shareholder value

Transaction at attractive financial terms to continue delivering on our commitments

Price Paid €1 for 100% of the capital **Rights offering** 7Bn€ **Target** 13 – 14% Rol year 3 already above Cost of Equity in 2019 **Target EPS** 2019: c.2% | 2020: c.3% accretion **Target TNAVPS** 2018: c.3% accretion CET1 FL **Neutral / Slightly positive**

Banco Popular acquisition

Creating shareholder value through in-market consolidation

1

Overview strategic and financial rationale

2

Popular acquisition: in-depth review

3

Rights offering

4

Concluding remarks

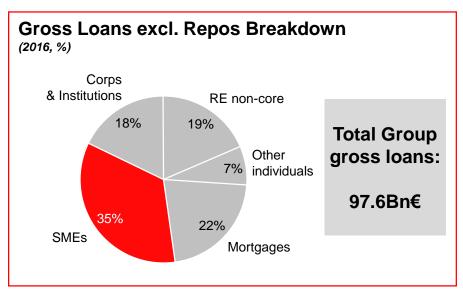
Why are we acquiring Banco Popular?

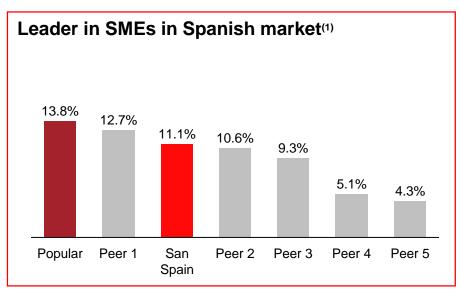
1. Popular: unique domestic consolidation opportunity in Spain and Portugal

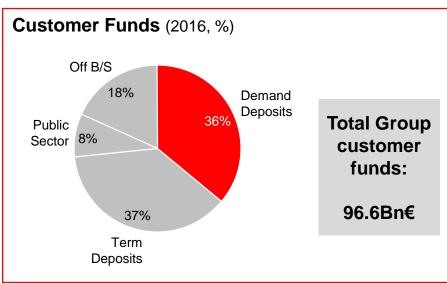
2. Strong strategic / business fit at an attractive point in the cycle

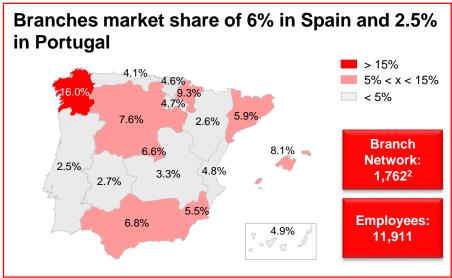
- 3. Significant cost synergies, real estate assets well provisioned with manageable execution risks
- 4. Attractive financials (targeting Rol 13-14% and EPS accretive in year 2), enhancing KPIs for Group, Spain and Portugal

Popular: unique domestic consolidation opportunity in Spain and Portugal









Why are we acquiring Banco Popular?

1. Popular: unique domestic consolidation opportunity in Spain and Portugal

2. Strong strategic / business fit at an attractive point in the cycle

- 3. Significant cost synergies, real estate assets well provisioned with manageable execution risks
- 4. Attractive financials (targeting Rol 13-14% and EPS accretive in year 2), enhancing KPIs for Group, Spain and Portugal

Strong strategic / business fit at an attractive point in the cycle



Acquisition in a core market

- Creating the leading bank in Spain with loans market share of c.20%
- A nationwide branch network with heavier weight in the wealthier regions
- Diversifying Santander Spain loan portfolio while maintaining Group's geographic diversification
- Santander Totta: reinforcing our leadership in Portugal

B

Leading SME franchise

- Santander to become the leading player in SMEs with c.25% market share
- Profitable and stable business over the cycle

C

Opportunity to improve combined franchise

- Development of deeper customer relationship
- Wholesale Funding Cost reduction

D

An attractive point in the cycle

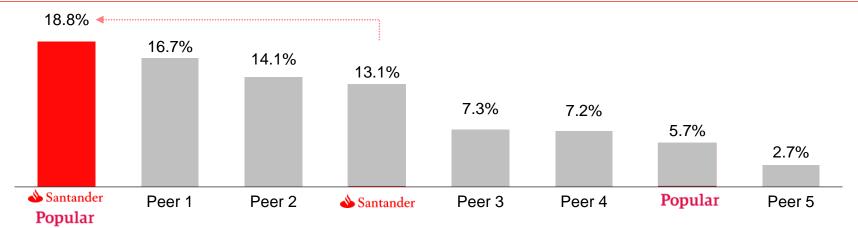
A Acquisition in a core market

Creating the leading bank in Spain: c.20% market share

Loans Market share (%)



Customer funds Market share (%)



Note: Data for Santander refers to all domestic business. Source: Estimates based on companies disclosure as of 2016, Bank of Spain

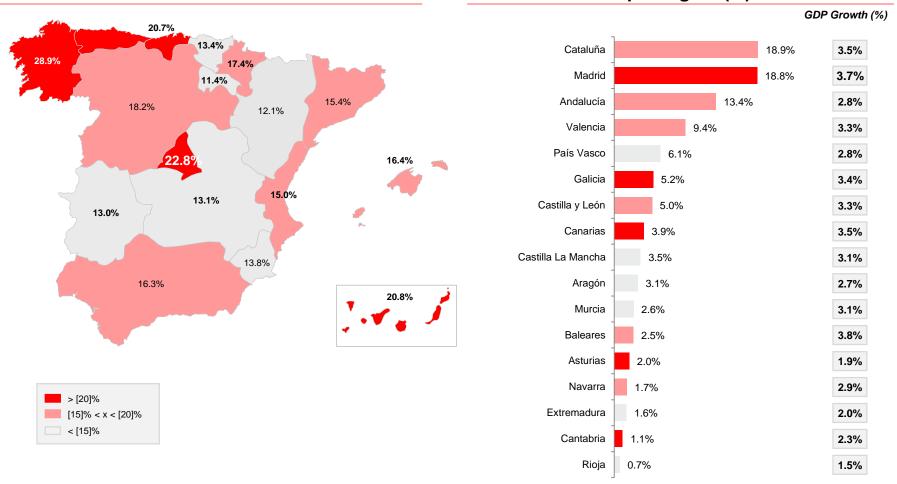


A Acquisition in a core market

A nationwide branch network with heavier weight in the wealthier regions

Post transaction branch market share

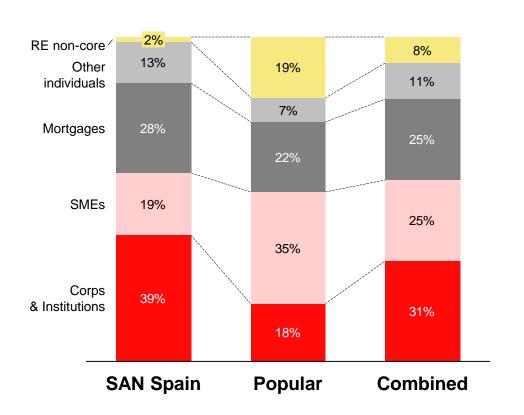
GDP contribution per region (%)





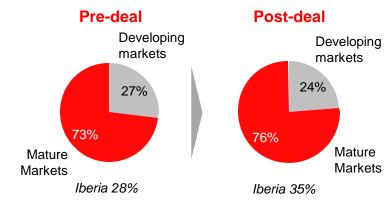
Diversifying Santander Spain Loan Portfolio while maintaining Group Geographic diversification

Loan portfolio breakdown (2016)

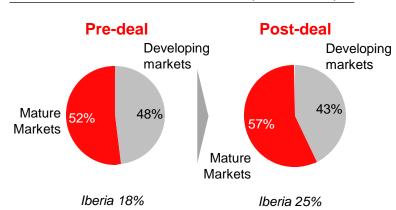


Group geographic diversification

Asset distribution



Attrib. income distribution (1Q 20171)



(1) Santander Operating Areas attributable income as of 1Q 2017 annualized.

Note: Mature markets include Spain, UK, US, SCF and Portugal. Emerging markets include Poland and LatAm. Estimated Net Income for Banco Popular after synergies.



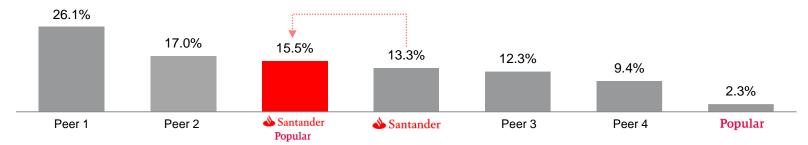
A Acquisition in a core market

Santander Totta: reinforcing our leadership in Portugal

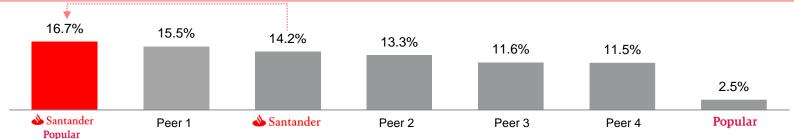
Loans market share (%)



Deposits market share (%)



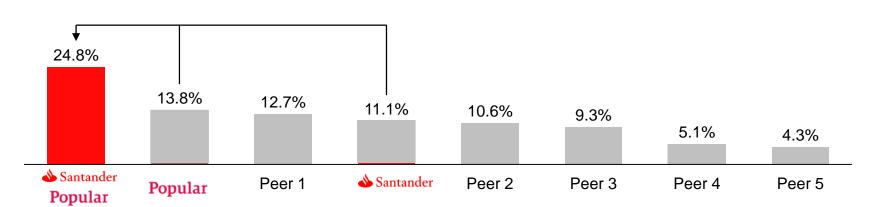
Branches market share(%)



Source: Estimates based on companies disclosure as of 2016, Bank of Portugal

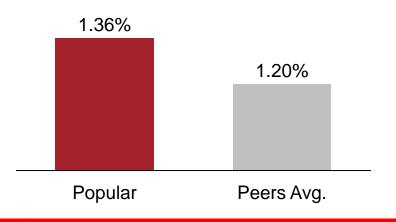
B Leading SME franchise

Strong market share in SMEs



That results in higher NIM

2016



SME franchise with scale

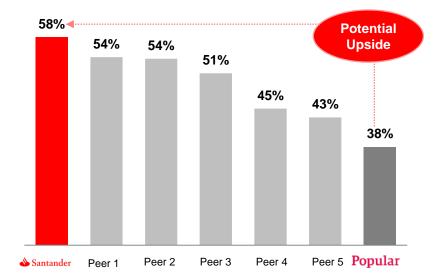
SMEs customers c.620k c.920 SMEs & Corps specialized managers

Opportunity to improve the combined franchise

Development of deeper customer relationships

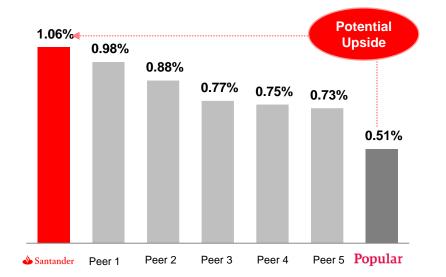
Recurrence Ratio (%)

(1Q 2017, % of Net Fees over Total Operating Expenses)



Fees over Loans (%)

(2016, % of Net Fees over Average Loans)



SMEs:

- Credit driven relationships
- Potential to selling products (FX, comex, renting, Factoring...)

Individuals:

- Second bank relationship
- Low penetration in active customers of other products; funds, insurance, cards (20-30% penetration)

Potential additional revenues: EUR 100-200 m (not included in our estimates)

© Opportunity to improve the combined franchise Wholesale Funding Cost Reduction

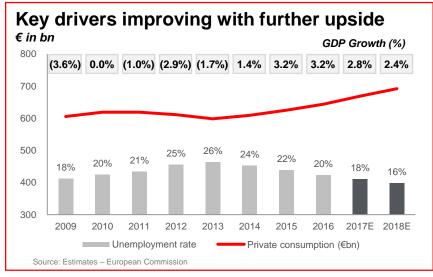
▲ Santander	Popular
A- / F2	B / B
(Stable)	(Negative)
A3 / P-2	B2 / NP
(Stable)	(Negative)
A- / A-2	B / B
(Positive)	(Negative)
	A- / F2 (Stable) A3 / P-2 (Stable)

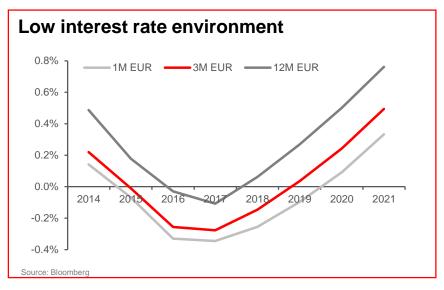
	📤 Santander	Popula	r		
	m/s + Spread	m/s + Spread	<u>Volume</u>		
3-year Senior Debt	+18bps ⁽¹⁾	+372bps ⁽¹⁾	1Bn€		
Covered Bonds Maturing in:					
2018	(10.7bps) ⁽¹⁾	+11bps ⁽¹⁾			
2020	(13.4bps) ⁽¹⁾	+40.6bps ⁽¹⁾	12Bn€		
AT1	+ 511 - 561bps ⁽¹⁾ (Coupon: 6 ^{1/4} – 6 ^{3/4})	+1,982 – 2,726bps ⁽¹⁾ (Coupon: 8 ^{1/4} – 11 ^{1/2})	1.25Bn€		
Tier 2	+157 - 168bps ⁽¹⁾ (Coupon: 2.5 – 3.25%)	+930bps ⁽¹⁾ (Coupon: 6.873%)	0.72Bn€		

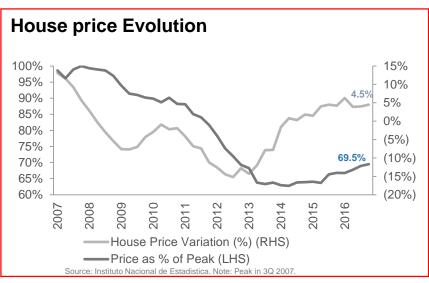
Additional TLAC issuance cost offset by wholesale funding cost synergies

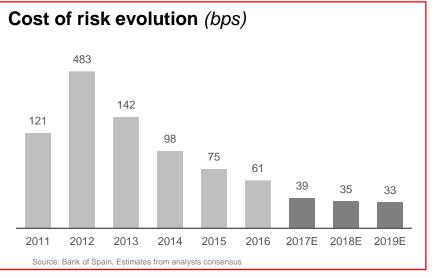
An attractive point in the cycle

The Spanish market faces a positive banking cycle



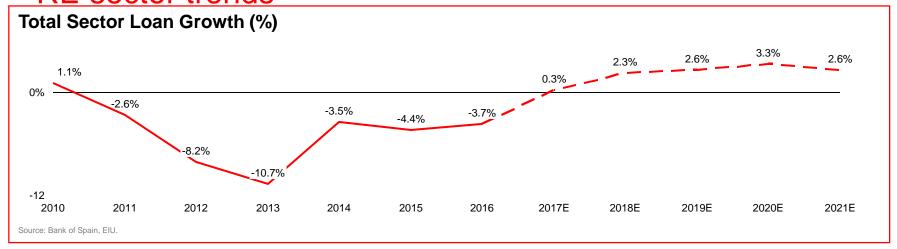


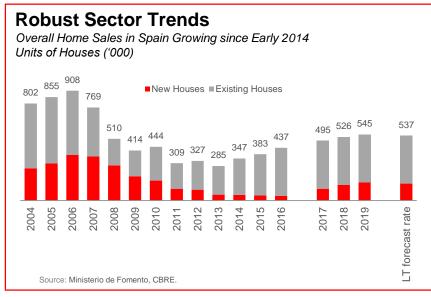


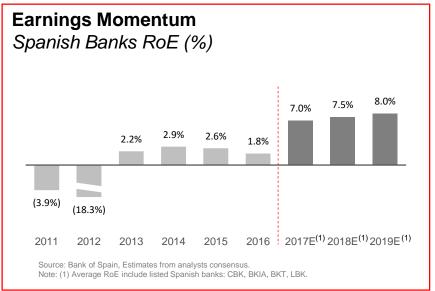


An attractive point in the cycle

Business growth supported by private consumption and RE sector trends







Why are we acquiring Banco Popular?

1. Popular: unique domestic consolidation opportunity in Spain and Portugal

2. Strong strategic / business fit at an attractive point in the cycle

- 3. Significant cost synergies, real estate assets well provisioned with manageable execution risks
- 4. Attractive financials (targeting Rol 13-14% and EPS accretive in year 2), enhancing KPIs for Group, Spain and Portugal

Relevant cost synergies: Targeting EUR c.500m

Key Cost Synergies Drivers

- Improving operating efficiency by leveraging Santander Group's capabilities and best practices:
 - Leverage Santander Group's economies of scale (e.g. joint purchasing)
 - Optimization of combined branch network
 - One single IT platform / operations optimization
 - HQ optimization
 - Benefit from Santander Group's global units to improve cost efficiencies

Expected efficiency improvements by 2020:

EUR c.500m before tax

c.33% of Popular or c.10% of the combined 2017 cost base of Spain and Portugal

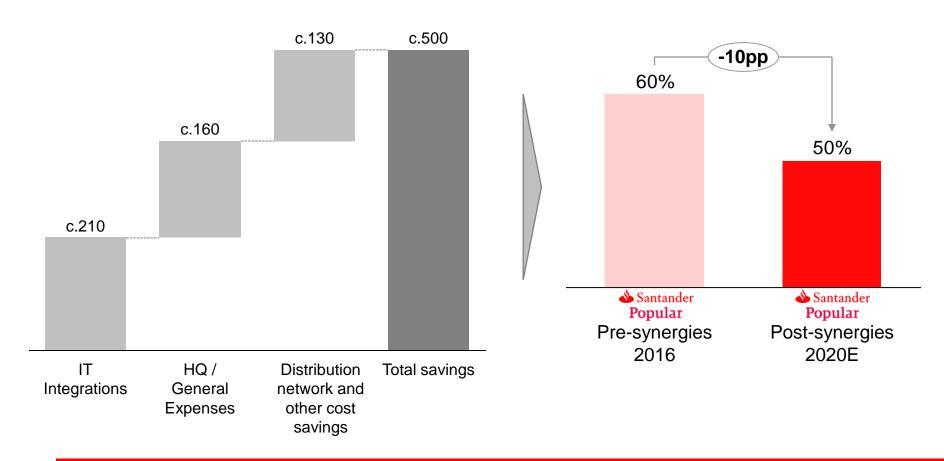
Restructuring Costs EUR 1.3Bn

Improving efficiency of combined entity

Annual cost savings

Cost to Income ratio Spain (%)

(million euros)



Manageable execution risks

Potential Business Risks

Mitigants

Total Real Estate assets and loans of c.€34Bn gross (c.20Bn€ net)

- Provisioning above peers average and roadmap in place to accelerate combined NPA reduction
- Strong track record of NPA management by Santander

Loans ex- Real Estate

Additional provisions to align with Santander criteria

Integration risk: revenue attrition

Preserving SME franchise

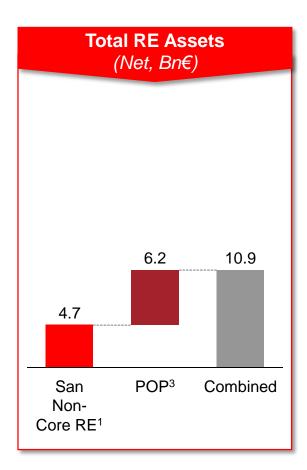
- Proven integration track record with limited potential revenue attrition
- Assuming 9% revenue attrition vs. consensus
- Sharing of Best Practices and Know-How

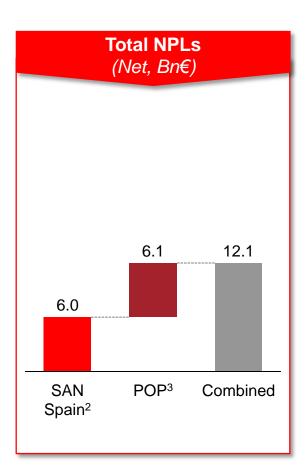
Potential risks incorporated in valuation

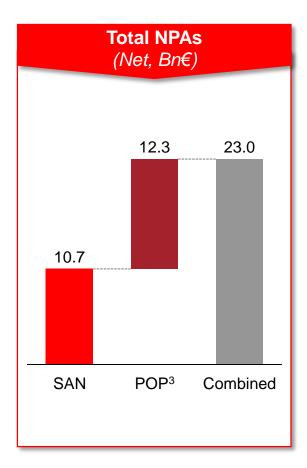
Transaction assumes an adequate provisioning of RE assets and loans

	_	oular al (Q1'17)	Po	Peers		
EUR Bn	Gross value	% Cov.	Provision	% Cov.	Net value	% Cov.
Total RE Assets	17.7	39%	4.7	65%	6.2	52%
Non-perfoming RE loans	12.1	55%	2.5	75%	3.0	51%
RE assets + RE NPLs	29.8	45%	7.2	69%	9.2	52%
NPLs ex Real Estate	7.0	46%	0.7	56%	3.1	51%
NPA	36.8	45%	7.9	67%	12.3	52%
Performing RE loans	3.8	0%	0	0%	3.8	

Combined NPA exposure







Disposal plan to reduce Popular NPAs to non-material levels in 3 years

1 Santander non-core RE reported as "Real Estate activity in Spain", including foreclosed assets and rental assets



We are assuming some revenue attrition while not including revenue potential upside

Revenue attrition due to...

- Clients overlap
- Santander Risk appetite
- Higher NPLs after provisions adjustment



Revenues 2019E:

c.9%
below current
market
consensus

Positive revenue possibilities (not included)

- Sensitivity to Interest rate changes (c.150m€ @100 bps)
- Revenue synergies (100 200m€)

Why are we acquiring Banco Popular?

1. Popular: unique domestic consolidation opportunity in Spain and Portugal

2. Strong strategic / business fit at an attractive point in the cycle

- 3. Significant cost synergies, real estate assets well provisioned with manageable execution risks
- 4. Attractive financials (targeting Rol 13-14% and EPS accretive in year 2), enhancing KPIs for Group, Spain and Portugal

2020E Net profit c.950M€

EUR million	2017E	2018E	2019E	2020E
-------------	-------	--------------	-------	--------------

POPULAR MARKET CONSENSUS							
Revenues	2,840	2,920	3,000				
Expenses	-1,500	-1,450	-1,460				
Margin pre-provision	1,340	1,470	1,540				
NET PROFIT	154	450	562				

POPULAR WITH SYNERGIES			
Revenues	2,662	2,758	
Expenses	-1,384	-1,151	
Margin pre-provision	1,278	1,607	
NET PROFIT	570	825	c.950

2020 assumes:

- No interest rate increase
- 9% Revenues attrition
- Costs synergies c.500m€
- Provisions normalized at 60bps / loans

Profitability improvement targets through economies

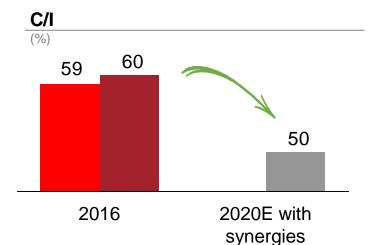
of scale

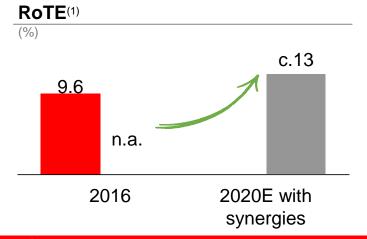




SAN Spain improvement of key ratios

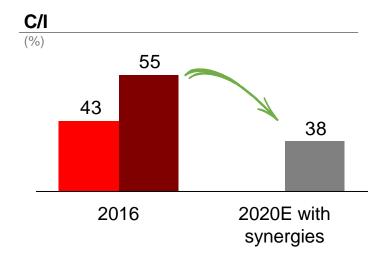
Santander Spain public information perimeter

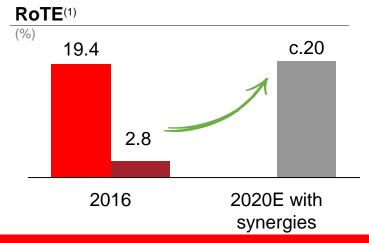






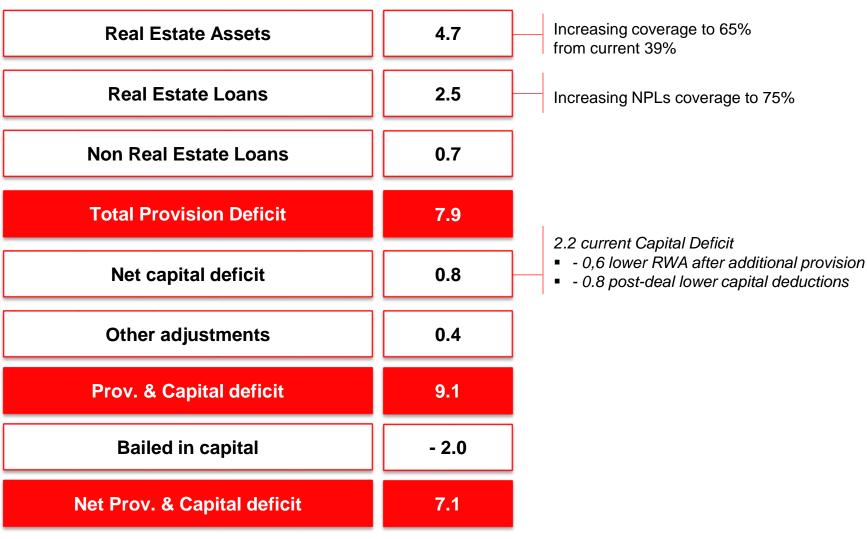
SAN Totta improvement of key ratios





Summary of total provisioning and capital needs

EUR Bn



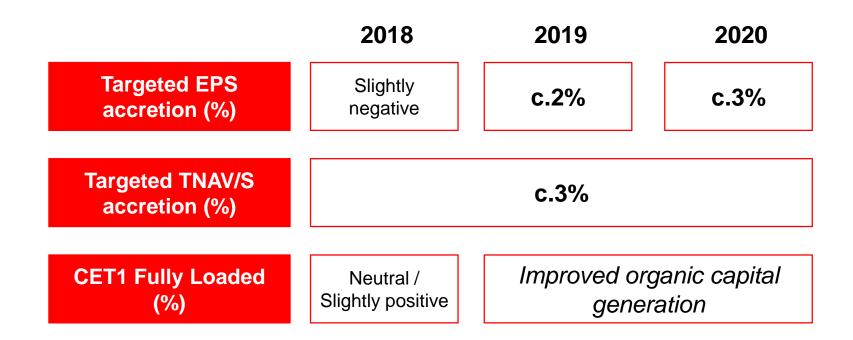
Investment required of €7Bn with a targeted ROI of 13-14%

Provision and Capital Deficit	7.1
Restructuring Costs	1.3
Asset sales	-0.5
Pre Provision Profit 9M	-0.9

Net Investment (EUR Bn)	~7.0
Net Profit 2020 (EUR M)	~950
ROI	13-14%

CET1 FL neutral impact EPS accretive from year 2

Attractive financial impact, enhancing key KPIs for the Group



ROI of 13-14% above Cost of Equity in 2019
EPS accretive from 2019 onwards

Banco Popular acquisition

Creating shareholder value through in-market consolidation

Overview strategic and financial

rationale

Popular acquisition: in-depth review

Rights offering

4 Concluding remarks

Rights Issue for the acquisition of Banco Popular

Size, terms and conditions

- Rights issue of €7,000Mn
- Rights offering with preferential subscription rights for existing shareholders
- Underwritten transaction

Expected timing¹

Beginning End of July

Subscription period Execution

Banco Popular acquisition

Creating shareholder value through in-market consolidation

1

Overview strategic and financial rationale

2

Popular acquisition: in-depth review

3

Rights offering

4

Concluding remarks

Key conclusions

Unique domestic consolidation opportunity to accelerate Santander Spain and Portugal's earnings growth

2. Strong strategic/business fit at an attractive point in the banking cycle

Significant cost synergies while execution risks manageable and potential revenues upside not being considered

Shareholder value creation: targeting 13-14% Rol, Group's EPS and TNAV/S accretion, growing cash DPS

4.

Creating shareholder value

Allowing us to continue delivering on our commitments

	Q1 2017	2018 targets
Loyal customers	15.5m	18.6m
Digital customers	22.1m	30m
Fee income ¹	12.1%	c.10% CAGR 15-18
Cost of risk	1.17%	1.2% AVG. 15-18
Cost to income	46.1%	45 - 47%
EPS (€)	0.122 (1 st quarter)	Double digit growth
DPS (€)	0.222	Increase
FL CET1	10.66%	>11%

^{(1) %} change (constant euros) (2) Dividends charged to 2017 profit to be submitted to the AGM approval



Thank you

Our purpose is to help people and businesses prosper.

Our culture is based on the belief that everything we do should be

Simple | Personal | Fair







Real Estate Assets - Breakdown

EUR Bn March 2017	POPULAR			SAN RE activities			COMBINED				
	Gross	%	Addit.	Net	% Final	Gross	Net	%	Gross	Net	% Final
	<u>value</u>	Cover.	Cover.	<u>value</u>	Cover.	<u>value</u>	<u>value</u>	Cover.	<u>value</u>	<u>value</u>	Cover.
Finished	6.5	29%	1.5	3.1	52%	2.2	1.1	50%	8.7	4.2	52%
Under const.	0.3	34%	0.1	0.1	60%	0.8	0.4	46%	1.1	0.6	50%
Land	7.9	50%	2.7	1.2	85%	5.1	2.0	61%	13.0	3.2	76%
Others	1.2	27%	0.4	0.6	55%				1.2	0.6	55%
Subtotal	15.9	39%	4.7	5.0	69%	8.1	3.5	57%	24.0	8.5	65%
Rented	1.8	33%	0.0	1.2	33%	1.6	1.2	25%	3.4	2.4	29%
TOTAL	17.7	39%	4.7	6.2	65%	9.7	4.7	52%	27.4	10.9	60%